

A Peer Revieved Open Access International Journal

www.ijiemr.org

COPY RIGHT





2020 IJIEMR.Personal use of this material is permitted. Permission from IJIEMR must be obtained for all other uses, in any current or future media, including reprinting/republishing this material for advertising or promotional purposes, creating new collective works, for resale or redistribution to servers or lists, or reuse of any copyrighted component of this work in other works. No Reprint should be done to this paper, all copy right is authenticated to Paper Authors

IJIEMR Transactions, online available on 4th Sept 2020. Link

:http://www.ijiemr.org/downloads.php?vol=Volume-09&issue=ISSUE-09

Title: PICTURE CLASSIFICATION USING MACHINE LEARNING ALGORITHMS- PRE - PREPARED CONVOLUTION NEURAL NETWORK IN TENSORFLOW

Volume 09, Issue 09, Pages: 90-100

Paper Authors

K.NANDINI, V.SANDHYA, K SRI LAKSHMI, S RAGA DEEPTHI





USE THIS BARCODE TO ACCESS YOUR ONLINE PAPER

To Secure Your Paper As Per UGC Guidelines We Are Providing A Electronic Bar Code



A Peer Revieved Open Access International Journal

www.ijiemr.org

PICTURE CLASSIFICATION USING MACHINE LEARNING ALGORITHMS- PRE -PREPARED CONVOLUTION NEURAL NETWORK IN TENSORFLOW

¹ K.NANDINI, ² V.SANDHYA, ³ K SRI LAKSHMI, ⁴ S RAGA DEEPTHI

¹ Assistant Professor, Department of Computer Science and Engineering, Gudlavalleru Engineering College, Gudlavalleru.

² Assistant Professor, Department of Computer Science and Engineering, Gudlavalleru Engineering College, Gudlavalleru.

Abstract:

Item acknowledgment, in the field of PC vision, is a procedure for recognizing a particular article in a computerized picture or video. Item acknowledgment calculations depend on coordinating, learning, or example acknowledgment calculations utilizing appearance-based or highlight based procedures. Profound learning is a sort of AI where a model figures out how to perform characterization errands legitimately from pictures, text, or sound. Profound learning is typically actualized utilizing a neural system design. Customary neural systems contain just 2 or 3 layers, while profound systems can have many layers. Barely any instances of profound learning at work are 1) Self-driving vehicle eases back down as it moves toward a walker crosswalk, 2) ATM dismisses a fake certified receipt and 3) Smartphone application gives a moment interpretation of a remote road sign. The paper is entitled as "Picture Classification utilizing Deep Learning in tensor flow ".In this paper each item class utilizing its own uncommon highlights helps in grouping the class name, for instance all circles are round. Item class location utilizes the highlights in structure pictures. For instance, when searching for circles, questions that are at a specific good ways from a point (for example the middle) are looked for. So also, when searching for squares, protests that are opposite at corners and have equivalent side lengths are required. A comparable methodology is utilized for face recognizable proof where eyes, nose, and lips can be found and highlights like skin shading and separation between eyes can be found. In this paper, the profound learning methods are utilized to distinguish the names of different items.

Keywords: Machine Learning, Tensorflow, Deep learning, Object detection, Image classification

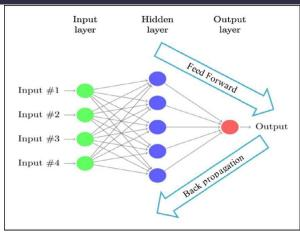
1.Introduction

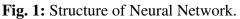
Artificial Neural Networks (ANNs) are computational handling frameworks of which are intensely motivated by way organic sensory systems, (for example, the human cerebrum) work. ANNs are mostly involved a high number of interconnected computational hubs (alluded to as neurons), of which work entwine in a disseminated manner to by and large gain from the contribution to request to enhance its last yield. The fundamental structure of an ANN can be demonstrated as appeared in Figure 1.



A Peer Revieved Open Access International Journal

www.ijiemr.org





The information could be stacked, generally as a multidimensional vector to the information layer of which will disperse it to the concealed layers. The concealed layers will at that point settle on choices from the past layer and weigh up how a stochastic change inside itself impediments or improves the last yield, and this is alluded to as the way toward learning. Having various shrouded layers stacked upon one another is regularly called profound learning. A basic three layered feed forward neural system (FNN), involved an info layer, a shrouded layer and a yield layer. This structure is the premise of various regular ANN designs, included however not constrained to Feedforward Neural Networks (FNN), Restricted Boltzmann Machines (RBMs) and Recurrent Neural Networks (RNNs).

The two key learning ideal models in picture handling undertakings are directed and solo learning. Directed learning will be learning through pre-named inputs, which go about as targets. For each preparation model there will be a lot of info esteems (vectors) and at least one related assigned yield esteems. The objective of this type of preparing is to diminish the models by and large arrangement mistake, through right computation of the yield benefit of preparing model via preparing.

Unsupervised learning contrasts in that the preparation set does exclude any marks. Achievement is typically dictated by whether the system can lessen or build a related cost work. Be that as it may, it is imperative to take note of that most picture centered example acknowledgment undertakings as a rule rely upon grouping utilizing managed learning.

Convolutional Neural Networks (CNNs) are undifferentiated from customary ANNs in that they are involved neurons that selfimprove through learning. Every neuron will in any case get an info and play out an activity, (for example, a scalar item followed by a non-direct capacity) - the premise of endless ANNs. From the information crude picture vectors to the last yield of the class score, the whole system will at present express a solitary discerning score work (the weight). The layer will contain last misfortune capacities related with the classes, and the entirety of the customary tips and deceives produced for conventional ANNs still apply.

The main eminent contrast among CNNs and customary ANNs is that CNNs are principally utilized in the field of example acknowledgment inside pictures. This permits us to encode picture explicit highlights into the design, making the system increasingly appropriate for picture centered assignments - while further decreasing the boundaries required to set up the model.

Probably the biggest constraint of customary types of ANN is that they will in general battle with the computational



A Peer Revieved Open Access International Journal

www.ijiemr.org

multifaceted nature required to register picture information. Regular AI benchmarking datasets, for example, the MNIST database of transcribed digits are reasonable for most types of ANN, because of its generally little picture dimensionality of only 28×28 . With this dataset a solitary neuron in the principal shrouded layer will contain 784 loads $(28 \times 28 \times 1)$ where 1 uncovered as a top priority that MNIST is standardized to simply high contrast esteems), which is sensible for most types of ANN.

On the off chance that we consider a progressively generous hued picture contribution of 64×64 , the quantity of loads on only a solitary neuron of the main layer expands significantly to 12, 288. Likewise consider that to manage this size of info, the system will likewise should be significantly bigger than one used to characterize shading standardized MNIST digits, at that point you will comprehend the disadvantages of utilizing such models.

2. Literature survey

In [1], Deep Learning has risen as another territory in AI and is applied to various sign and picture applications. The primary motivation behind the work introduced in this paper, is to apply the idea of a Deep Learning calculation to be specific, Convolutional neural systems (CNN) in picture grouping. The calculation is tried on different standard datasets, as remot e detecting information of elevated pictures (UC Merced Land U se Dataset) and scene pictures from **SUN** database. The presentation of the calculation is assessed dependent on the quality measurement known as Mean Squared Error (MSE) and arrangement precision. The graphical representation of the trial results is given

on the premise of MSE against the quantity of preparing ages. The test result examination dependent on the quality measurements and the graphical portrayal demonstrates that the calculation (CNN) gives genuinely great grouping precision for all the tried Datasets. In [2], Deep learning has as of late accomplished extremely encouraging outcomes in a wide scope of regions, for example, PC vision, discourse acknowledgment and regular language handling. It means to learn various leveled portrayals of information by utilizing profound design models. In a brilliant city, a ton of information (for example recordings caught from many dispersed sensors) should be naturally handled and investigated. In this paper, we audit the profound learning calculations applied to video investigation of keen city regarding diverse exploration points: object identification, object following, face acknowledgment, picture characterization and scene naming. In [3], Recent years have indicated that profound educated neural systems are an important device in the field of PC vision. This paper tends to the utilization of two various types of system designs, to be specific LeNet and Network in Network (NiN). They will be analyzed as far as both execution and computational effectiveness by tending to the grouping and location issues. In this paper, numerous databases will be utilized to test the systems. One of them contains pictures delineating consume wounds from pediatric cases, another contains a broad number of craftsmanship pictures and other facial databases were utilized for facial keypoints identification. In [4], Collaborative Web perusing targets expanding at present accessible Web



A Peer Revieved Open Access International Journal

www.ijiemr.org

perusing abilities so as to permit a few clients getting their perusing action synchronized. This is another and promising exploration zone whose prospects have not yet been thoroughly secured. From our perspective а communitarian Web perusing framework ought to give all the essential offices to permit clients to get synchronized and desynchronized in an adaptable manner. Synchronization depends on a basic approval convention through which clients can welcome different clients to make and discharge perusing synchronization relations. Moreover, unique synchronization administrators expects to use by advantaged clients, are additionally to abrogate the approval proposed convention. In this paper we present our proposition for demonstrating and actualizing a Collaborative Web Browsing framework called CoLab, which has been created utilizing JavaTM innovation; we present the principle highlights of our present advancement model: CoLab 2.0. In [5], Collaborative Web perusing targets expanding at present accessible Web perusing capacities so as to permit a few clients getting their perusing movement synchronized. This is another and promising exploration zone whose prospects have not yet been comprehensively secured. From our perspective a synergistic Web perusing framework ought to give all the important offices to permit clients to get synchronized and desynchronized in an adaptable manner. Synchronization depends on a straightforward approval convention through which clients can welcome different clients to make and discharge perusing synchronization

relations. Furthermore, unique synchronization operatorsy plans to use by advantaged clients, are likewise proposed to supersede the approval convention. In this paper we present our proposition for displaying and executing a Collaborative Web Browsing framework called CoLab, which has been created utilizing JavaTM innovation; we present the fundamental highlights of our present improvement model: CoLab 2.0. In [6], Anautomizing procedure for microscopic organisms acknowledgment gets alluring to lessen the time dissecting and increment the exactness of demonstrative procedure. This examination study probability to utilize picture grouping and profound learning strategy for characterize genera of microorganisms. We propose the usage strategy for microscopic organisms acknowledgment framework utilizing Python programming and the Keras API with TensorFlow Machine Learning system. The usage results have affirmed that microbes pictures from magnifying instrument can perceive the variety of bacterium. The exploratory outcomes think about the profound learning strategy for precision in microscopic organisms acknowledgment standard goals picture use case. Proposed technique can be applied the high-goals datasets till standard goals datasets for expectation microscopic organisms type. In any case, this first examination is restricted to just two genera microscopic organisms. of In [7]. Anautomizing procedure for microorganisms acknowledgment gets alluring to lessen the breaking down time and increment the precision of analytic exploration procedure. This study probability to utilize picture grouping and



A Peer Revieved Open Access International Journal

www.ijiemr.org

profound learning technique for arrange genera of microscopic organisms. We propose the execution strategy for microscopic organisms acknowledgment framework utilizing Python programming and the Keras API with TensorFlow Machine Learning system. The execution results have affirmed that microbes magnifying pictures from lens can perceive the family of bacterium. The test results analyze the profound learning philosophy for precision in microscopic organism acknowledgment standard goals picture use case. Proposed strategy can be applied the high-goals datasets till standard goals datasets for expectation microscopic organisms type. In any case, this first examination is restricted to just two genera of microorganisms in [8]. n this investigation, troupe learning based picture arrangement strategy is proposed by utilizing the two highlights removed by methods for pre-prepared convolutional neural systems (CNN) and hand-made. As of late, profound learning models have been generally utilized in PC vision applications and fundamentally increment execution. In this extension. characterization process is performed by adding 4 hand-made highlights to 4096 profound learning highlights on the CIFAR-10 dataset. The commitment to the exhibition of framework is estimated by utilizing both hand-created and profound learning highlights together. Characterization exactness rate is utilized presentation Trial as the measure. considers show that the created technique gives preferable outcomes over just utilizing the profound learning highlights. In [9]. Creators presented the utilization of single-layer and profound convolutional systems for remote detecting information examination. Direct application to multiand hyperspectral symbolism of managed (shallow profound) convolutional or systems is extremely testing given the high dimensionality information and the moderately limited quantity of accessible named information. Along these lines, we propose the utilization of avaricious layerwise unaided pretraining combined with a profoundly proficient calculation for solo learning of meager highlights. The calculation is established on meager portrayals and implements both populace and lifetime sparsity of the separated highlights, all the while. We effectively outline the expressive intensity of the separated portrayals in a few situations: arrangement of elevated scenes, just as land-use order in high goals or land-spread characterization from multi-and hyperspectral pictures. The proposed calculation obviously beats standard head part investigation (PCA) and its portion partner (kPCA), just as present status ofthe-workmanship calculations of airborne grouping, while at the same time being amazingly computationally effective at learning portrayals of information.

3. Design

3.1 System Flow diagram



Fig 2: System Diagram



A Peer Revieved Open Access International Journal

3.2 Datasets

AlexNet is a pre-trained convolutional neural network

Syntax

net = alexnet

Description

net = alexnet

returns a pretrainedAlexNet model. This model is trained on a subset of the ImageNet database, which is used in ImageNet Large-Scale Visual Recognition Challenge (ILSVRC). The model is trained on more than a million images and can classify images into 1000 object categories. For example, keyboard, mouse, pencil, and many animals. As a result, the learned model has rich feature representations for a wide range of images.

Load PretrainedAlexNet Convolutional Neural Network

Load a pretrainedAlexNet convolutional neural network and examine the layers and classes.

Load the pretrainedAlexNet network using alexnet. The output net is SeriesNetwork object.

net = alexnet

net = SeriesNetwork with properties:

Layers: [25×1 nnet.cnn.layer.Layer]

Using the Layers property, view the network architecture. The network comprises of 25 layers. There are 8 layers with learnable weights: 5 convolutional layers, and 3 fully connected layers.

net.Layers

View the names of the classes learned by the network by viewing the ClassNames property of the classification output layer (the final layer). View the first 10 classes by selecting the first 10 elements. net.Layers(end).ClassNames(1:10) ans = 1×10 cell array Columns 1 through 4 'tench' 'goldfish' 'great white shark' 'tiger shark' Columns 5 through 9 'hammerhead' 'electric ray' 'stingray' 'cock' 'hen' Column 10 'ostrich' **Classify an Image Using AlexNet** Read, resize, and classify an image using

www.ijiemr.org

AlexNet. First, load a pretrainedAlexNet model.

net = alexnet;

Read the image using imread.

I = imread('peppers.png');

Figure; imshow(I);



The pretrained model requires the image size to be the same as the input size of the network. Determine the input size of the network using the InputSize property of the first layer of the network.

sz = net.Layers(1).InputSize

sz = 227 227 3

Crop the image to the input size of the network. Alternatively, resize the image using imresize (Image Processing ToolboxTM).

I = I(1:sz(1), 1:sz(2), 1:sz(3));



A Peer Revieved Open Access International Journal

www.ijiemr.org



figure;imshow(I); Classify the image using classify. label = classify(net,I) label = categorical bell pepper Show the image and classification result together. figure;imshow(I);

title(char(label));

bell pepper



3.3 Modules design

3.3.1 Import the required libraries

In this module, all the required libraries are imported into the package Import numpy as np Import pandas as pd Import matplotlib.pyplot as plt

3.3.2 Load the Datasets

In this module, the following datasets are loaded from the web database:

www.tinyurl.com/data-lor

we have to use the command to delete null values in the batabase for accurate values: dataset.isnull().any()

3.3.3 Upload the Images and capture the image


Download the images(animals,fruits,birds,vegetables,thin gs) from internet and upload the images in the tensorflowresearch environment.

3.3.4 Image Classification(Predict Value)

With Help of dataset it can be classified the imageFor example:Upload the image "lion.jpg" it will classify the image with the help of dataset and give the result in the name of the image and percentage matched.

3.3.5 Display the Accurate Result with given image

Image Name : lion, king of beasts, Panthera leo
Percentage macthed : 99.95718383789062 %





A Peer Revieved Open Access International Journal

www.ijiemr.org

:

4. System Implementation

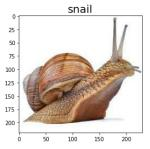
4.1 System Environment (Tensorflow)

TensorFlow is an open source library for fast numerical computing. It was created and is maintained by Google and released under the Apache 2.0 open source license. The API is nominally for the Python programming language, although there is access to the underlying C++ API. Unlike other numerical libraries intended for use in Deep Learning like Theano, TensorFlow was designed for use both in research and development and in production systems, not least RankBrain in Google search and the fun DeepDream project.It can run on single CPU systems, GPUs as well as mobile devices and large scale distributed systems of hundreds of machines.


4.4 Sample reports(output)

File Name : 1.jpg Image Name : snail

Percentage matched : 65.76302337646484 %



File Name : 2.jpg Image Name : hen Percentage matched : 98.18214416503906 %



File Name : 3.jpg Image Name : trolleybus, trolley coach, trackless trolley

Percentage matched : 31.01752471923828 %

trolleybus, trolley coach, trackless trolley



File Name : 4.jpg Image Name : Labrador retriever Percentage matched 41.585166931152344 %



File Name : 5.jpg


Image Name : African crocodile, Nile crocodile, Crocodylusniloticus Percentage matched : 88.9390640258789 %




A Peer Revieved Open Access International Journal

www.ijiemr.org


African crocodile, Nile crocodile, Crocodylus niloticus



File Name : 6.jpg Image Name : cock Percentage matched : 83.65458679199219 %




File Name : 7.jpg Image Name : banana Percentage matched : 98.61272430419922 %



File Name : 8.jpg

Image Name : pomegranate Percentage matched : 96.6922607421875

%




File Name : 9.jpg


Image Name : lion, king of beasts, Pantheraleo

Percentage matched : 99.95718383789062 %

lion, king of beasts, Panthera leo



File Name : 10.jpg Image Name : peacock Percentage matched : 99.98456573486328 %



5. Testing

5.1 Testing types

Testing of a machine learning algorithm is tested with the performance metrics.

Classification Accuracy

Classification accuracy is the number of correct predictions made as a ratio of all predictions made. This is the most common evaluation metric for classification problems

Classification precision and recall

recognition, information In pattern retrieval and Classification (machine learning), precision (also called positive predictive value) is the fraction of relevant instances among the retrieved instances, while recall (also known as sensitivity) is the fraction of relevant instances that have been retrieved over the total amount of relevant instances. Both precision and are therefore based recall on an



A Peer Revieved Open Access International Journal

www.ijiemr.org

understanding and measure of relevance.

5.2 Test cases

The Images downloaded from the internet, captured the image via webcam and has to be given to the CNN model to classify the category of the Image data.

6. Conclusion

The main aim of the project is to recognize the objects using machine learning algorithm. The pre-trained algorithm is used for image recognition. The developed project is customized for the satisfaction of the user. This project is much flexible so that we can update to recognize any type of objects. This project is extremely user friendly and accurate. This project is applicable for incorporating artificial vision to computer and robotics. The project has been analyzed, designed and developed with meticulous care and sincerity

References

[1] DeepikaJaswal, Sowmya.V, K.P.Soman, Image Classification Using Convolutional Neural Networks, International Journal of Advancements in Research & Technology, Volume 3, Issue 6, June-2014.

[2] Li Deng and Dong Yu "Deep Learning: methods and applications" by Microsoft research [Online] available at: <u>http://research.microsoft.com/pubs/209355</u> /NOW-Book-RevisedFeb2014-online.pdf

[3] McCulloch, Warren; Walter Pitts, "A Logical Calculus of Ideas Immanent in Nervous Activity", Bulletin of Mathematical Biophysics 5 (4): 115– 133(1943)

[4] An introduction to convolutional neural networks

[Online]availableat:http://white.stanford.ed u/teach/index.php/An_Introduction_to _Convolutional_Neural_Networks.

[5] Hubel, D. and Wiesel, T. (1968). Receptive fields and functional architecture of monkey striate cortex. Journal of Physiology (London), 195, 215– 243C. J. Kaufman, Rocky Mountain Research Laboratories, Boulder, Colo., personal communication, 1992. (Personal communication)

[6] YannLeCun, Leon Bottou, YodhuaBengio and Patrick Haffner, "Gradient -Based Learning Applied to Document Recognition", Proc.Of IEEE, November 1998.

[7] S. L. Phung and A. Bouzerdoum,"MATLAB library for convolutional neural network," Technical Report, ICT Research Institute, Visual and Audio Signal Processing Laboratory, University of Wollongong. Available at: http://www.uow.edu.au/~phung

[8] Tutorial on deep learning [Online] available at

:http://deeplearning.net/tutorial/lenet.html

[9] Adelson, Edward H., Charles H. Anderson, James R. Bergen, Peter J. Burt, and Joan M. Ogden. "Pyramid methods in image processing." RCA engineer 29, no. 6 (1984): 33-41.

[10] M. Riedmiller and H. Braun, "A direct adaptive method of faster backpropagation learning: The rprop algorithm", IEEE International in Conference on Neural Networks. San Francisco, 1993, pp. 586-591.

[11] S. L. Phung, A. Bouzerdoum, and D. Chai, "Skin segmentation using color pixel classification: analysis and comparison," IEEE Transactions on Pattern Analysis and Machine Intelligence, vol. 27, no. 1, pp. 148–154, 2005.

[12] Yi Yang and Shawn Newsam, "Bag-



A Peer Revieved Open Access International Journal

www.ijiemr.org

Of-Visual-Words and Spatial Extensions for Land-Use Classification", ACM SIGSPATIAL International Conference on Advances in Geographic Information Systems (ACM GIS), 2010.

[13] J. Xiao, J. Hays, K. Ehinger, A. Oliva, and A. Torralba, "SUN Database: Largescale Scene Recognition from Abbey to Zoo", IEEE Conference on Computer Vision and Pattern Recognition (CVPR)

[14] J. Xiao, K. A. Ehinger, J. Hays, A. Torralba, and A. Oliva, "SUN Database: Exploring a Large Collection of Scene Categories", (in revision) International Journal of Computer Vision (IJCV)

[15] Source for highway images [Online] National Highway Authority of India, nhai.org

[16] S. Daniel Madan Raja1,

Dr.A.Shanmugam, "ANN and SVM Based War Scene Classification using Wavelet Features: A Comparative Study", Journal of Computational Information Systems 7:5 (2011) 1402-1411